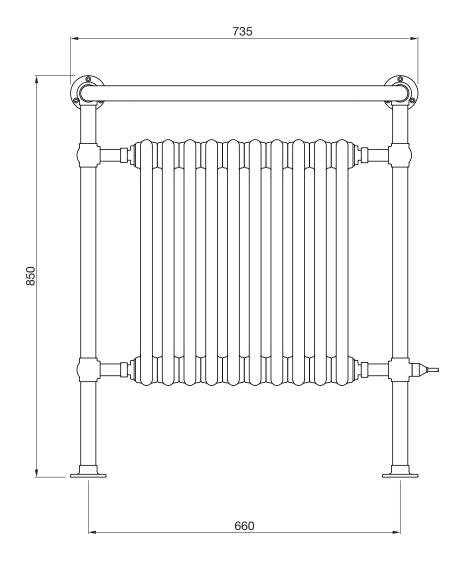
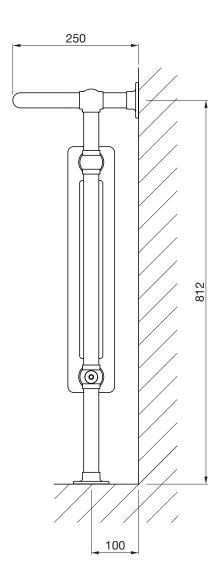
Zehnder Balmoral Electric







All dimensions shown are in millimetres

Inset radiator construction: Towel rail construction:

Connection:

Immersion heater rating:

dia 25mm round steel tubes dia 31.8mm round brass tubes 1.2m long flying lead (3 core)

IPX4 or better

Model	Height* ± 2mm	Width ± 2mm	Finish	Output <i>Watts</i>	Weight kg
BALME/F-085-074	850	735	chrome	400	34
					Issue 1.0



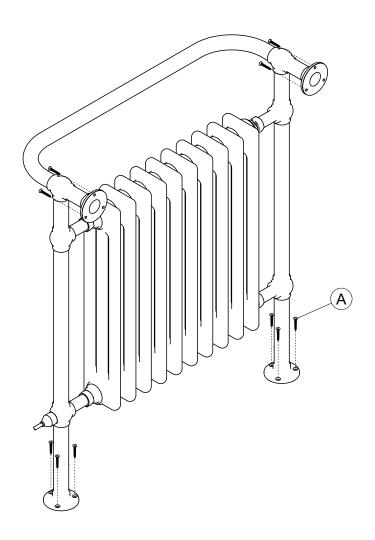


Zehnder Balmoral Electric



Tools & Material RequiredKeyComponentQtyScrewdriver - flatheadA Screw12

Electric drill
Masonry drill bit



Assembly Instructions

Accurately mark out bracket holes on floor & wall.

Drill twelve fixing holes. Screws (A) are supplied but ensure that appropriate fixings are used for the type of wall the radiator is being mounted on. Screw radiator to floor & wall.

Electric radiators should be fitted only by a qualified electrician and must be earthed and connected to a cable outlet in the bathroom in accordance with I.E.E. wiring regulations. The electrical connection should be made to a '5 amp fused fixed spur' located outside the bathroom.

Note: for maintenance purposes, cable outlets must remain accessible and cables must not be buried directly into walls.





Issue 1.0